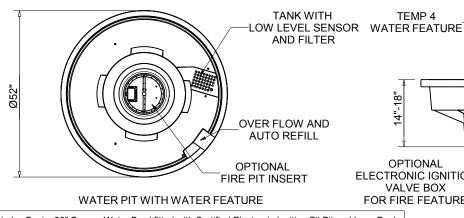
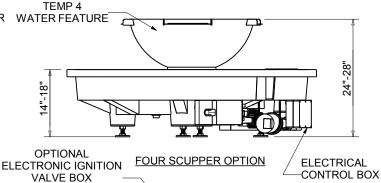


Hearth Products Controls Co EVOLUTION 360 WATER PIT SERIES CSA CERTIFIED-OUTDOOR USE ONLY FOR COMMERCIAL AND RESIDENTIAL USE

HEARTH PRODUCTS CONTROLS 3050 PLAINFIELD RD. KETTERING, OH 45432 TOLL FREE: 1-877-433-7001

PHONE: (937) 433-7000 FAX: (937) 433-0704 www.hpcfire.com

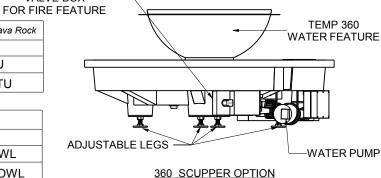




Includes Basin, 26" Copper Water Bowl fitted with Certified Electronic Ignition Fit Pit and Lava Rock			
PART NUMBER	DESCRIPTION		
WB52R-TEMP4-EI	4-SCUPPER FEATURE - 90K BTU		
WB52-TEMP360-EI	360_SCUPPER FEATURE - 90K BTU		

WATER PIT WITH OPTIONAL FIRE PIT

Includes Basin and 26" Copper Planter			
PART NUMBER	NUMBER DESCRIPTION		
WB52R-TEMP4	4-SCUPPER FEATURE WATER BOWL		
WB52-TEMP360	360_SCUPPER FEATURE WATER BOWL		



VISIT www.hpcfire.com FOR OTHER WATER FEATURE OPTIONS FEATURES:

WATER ROCK - 3 BAGS REQUIRED

MODEL#	ROCK COLOR	SIZE	WEIGHT/BAG
957-BLK	BLACK	2-4"	55LBS
957-TAN	TAN	2-4"	55LBS
957-RED	RED	2-4"	55LBS
957-GREY	GREY	2-4"	55LBS

- OPTIONAL FIRE FEATURE
- LOW LEVEL PUMP PROTECTION
- AUTO REFILL
- OVERFLOW
- DRAIN
- LED LIGHTS
- ADJUSTABLE WATER FLOW
- ADJUSTABLE HEIGHT WITH LEVELING LEGS
- NEMA RATED ELECTRICAL SYSTEM
- WATER FILTER

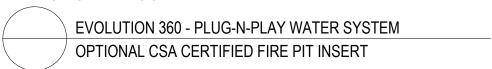


Notes:

- 1. PROPER VENTING
 - ENCLOSURES: Recommend 4 each 18 sq.in. vents on opposing sides (Minimum 2 each 18 sq.in. vents).
 - BOWLS (Copper, concrete or metal) Bowl to be raised above mounting surface minimum of 3/4" gap;
 Bowl to have a minimum of 6" diameter hole in bottom
- 2. GAS SUPPLY FOR USE WITH FIXED PIPING SYSTEMS ONLY NOT FOR USE WITH SMALL TANKS.
 - Natural Gas: Operating Supply Pressure: Minimum: 6.0" W.C.; Maximum: 7.0" W.C.
 - LP Gas: Operating Supply Pressure: Minimum: 10.0" W.C.; Maximum: 11.0" W.C.

IMPORTANT: Ensure any flex line that may be used from the permanent main fuel supply to the product is rated to the stated max btu of the product and certified to ANSI Z21.75*CSA 6.27.

- 3. MODIFCATION OF PRODUCT WILL VOID ANY CERTIFICATION AND WARRANTY.
- 4. FOLLOW ALL MANUFACTURER INSTALLATION INSTRUCTIONS AND LOCAL CODES.
- 5. ALL DIMENSIONS ARE CONSIDERED TRUE AND REFLECT MANUFACTURER'S SPECIFICATIONS AS OF THE REVISION DATE.
- 6. DO NOT SCALE DRAWING.
- 7. THESE DRAWINGS ARE FOR SIZING AND PLANNING PURPOSES. ALL INFORMATION CONTAINED HEREIN WAS CURRENT AT THE TIME OF DEVELOPMENT. THE MANUFACTURER'S RESPONSIBLE FOR THE ACCURACY OF THE DRAWING.
- CONTRACTOR'S NOTE: FOR PRODUCT AND COMPANY INFORMATION VISIT www.CADdetails.com/info REFERENCE NUMBER 771-049.



REVISION DATE 10/20/2016